



Remaining Thickness Standard for Brake Pad of Traction Machine

Remaining Thickness Standard for Brake Pad of Traction Machine

This manual shows the "Standard values A" and "Standard values B" per traction machine type (refer to the name plate of the traction machine).

The following table is summarized according to the brake device type of the traction machine (Drum type, disc type, internal expansion drum type, clutch type).

The "Standard values A" means the applicable brake pad needs to be replaced within one year. The "Standard values B" means the brake pad needs to be replaced immediately.

Machine Room	Brake Device Type	Gear Type		Refe	rence
Presence or				Standard	Standard
Absence	Турс			values A	values B
		Worm Gear	No Cushioning		
			Material	1-1	-1
	During Time	Worm Ocai	With Cushioning	•	- 1
	Drum Type		Material		
		Helical	Gear	1-	-2
With Machine		Gear	Gearless		-3
Room	Disk Type	-		1-	-4
	Internal Expansion			1	-5
	Drum Type			1- 0	
	Clutch Type	_		1-	-6
	External Direct				
	Action	_		1-	-7
	Drum Type				
	Disk Type	_	•	2	-1
	Internal Expansion				-2
Without	Drum Type		•	2	-2
Machine Room	Clutch Type			2	-3
	External Direct				
	Action –		2	-4	
	Drum Type				



We recommend to use our genuine Brake pads (brake linings) in order to maintain the elevator quality.



Please check the model name of the traction machine described on its name plate.

NOTE: Make sure to check the model name of the traction machine (not to mistake).



The following case should be judged as the "corrective action is required" case, even if the thickness of the pad does not reach the "Standard values B".

"Wear amount of pad at last time inspection" - "Wear amount of pad this time"

= Almost to reach the "Corrective action required standard"

1. With machine room

1-1. Worm traction machine

When the brake device type of the worm traction machine is a drum type, check the thickness of the brake lining. Use the below table to judge "Standard values A" and "Standard values B"

<Confirmation method for worm traction machine >

To confirm that the traction machine type is a worm traction machine, check whether the model name of the traction machine described on its name plate is listed in below table.

If it's listed, it means the traction machine is worm type.

< Corrective action required values for worm traction machine >

The worm traction machine may or may not have cushioning material between the brake lining (brake pad) and the brake shoe. Refer to the figure below for how to distinguish them.

(NOTE) There are both types for the same model name of the traction machine.

(NOTE) The corrective action required value differs depending on the existence of the cushioning material.



Please check the model name of the traction machine described on itsname plate.

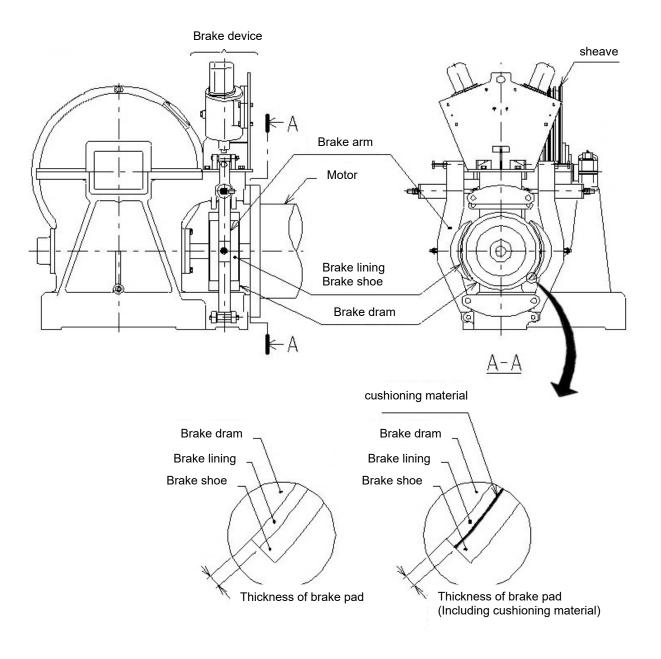
(NOTE) Make sure to check the model name of the traction machine (not to mistake).

(NOTE) Make sure to check the existence of cushioning material.



The control system is described on its name plate.

(NOTE) Make sure to check the model name of the control system.



Case <u>no</u> cushioning material

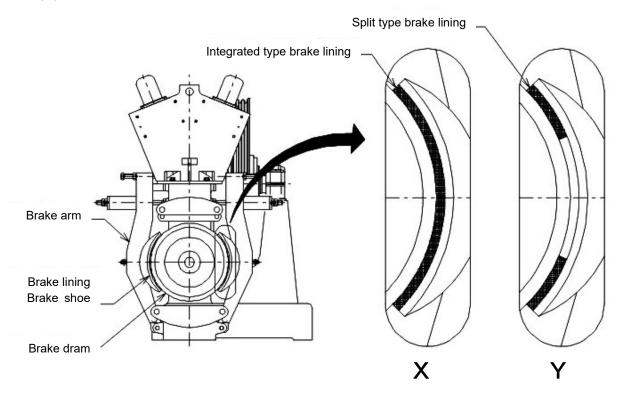
Case with cushioning material

No cushioning between the brake lining and the brake shoe

- -Brake system: Drum type
- -Traction machine model name: "EMJ -5 * *" or "EMB -6 * *"

For the model name of the traction machine "EMJ -5 * *" or "EMB -6 * *", Standard value B differs depending on the lining type of the brake. Check the structure carefully.

< For EMJ -5 * * >



			Lining Thick	ness (mm)	
Model name of	Control system	No cushion	ing material.	With cushioni	ng material.
traction machine	Control system	Standard	Standard	Standard	Standard
		values A	values B	values A	values B
	AC -2 and others	5.5		6.0	
	ACEE and others				
EM -15 * *	VFCL	5.2	5.0	5.7	5.5
EM -16 * *	VFCLA			3.7	
	VFDL or later	5.4			
	AC -2 and others	5.5	5.2	6.0	5.7
	ACEE and others				
EM -24 * *	VFCL	5.2	5.0	F 7	
LIVI -Z-T	VFCLA	1		5.7	5.5
	VFDL or later	5.5	5.3		
	AC -2 and others			6.0	
EM -36 * *	ACEE and others	j	5.0		
	VFCL	5.5	5.5 5.0	5.7	5.5
EMX -36 * *	VFDL or later	7			
	AC -2 and others	6.2	5.8	6.3	
EMJ -5 * *	ACEE and others	0.0 ()()	5.0 ()()		
EML -5 * *	VFCL	6.0 (X)	5.8 (X)	6.2	6.0
EIVIL -5 " "	VFDL or later	5.7 (Y)	5.5 (Y)		
	AC -2 and others	6.2	5.8	6.3	
	ACEE and others	60(\)	F 0 (V)		6.0
EMB -6 * *	VFCL		6.0 (X) 5.8 (X) 5.7 (Y) 5.5 (Y)	6.2	6.0
	VFDL or later	3.7 (1)			
	AC -2 and others		E 4	6.0	
EMB -2 * *	ACEE and others	5.5	5.1	F 7	5.5
LIVID -Z	VFDL or later	7	5.3	5.7	
	AC -2 and others	F 4	F.4	5.8	
EMC -2 * *	ACEE and others	5.4	5.1	5.7	5.5
LIVIO -Z	VFDL or later	5.5	5.3	5.7	
	AC -2 and others			6.0	
	ACEE and others	j	5.0	5.7	
EME -2 * *	BSC	5.5		6.0	5.5
	VFDL or later	7	5.1	5.7	
	AC -2 and others			6.0	5.6
	ACEE and others	 	5.1	5.7	5.5
EMF -2 * *	BSC	5.5		6.0	5.6
	VFDL or later	7	5.2	5.7	5.5
<u> </u>		1	1	l	ı

			Lining Thicl	kness (mm)	
Model name of	central avetem	No cushioning material. With cushioning material.			
traction machine	control system	Standard	Standard	Standard	Standard
		values A	values B	values A	values B
EME -3 * *	AC -2 and others			6.0	5.8
EMF -3 * *	ACEE and others	5.5	5.3	5.7	5.5
	VFDL or later			0.7	0.0
EMG -3 * *	AC -2 and others			6.0	5.7
EMH -3 * *	ACEE and others	5.5	5.2	5.7	5.5
	VFDL or later				
	AC -2 and others	5.5		6.0	5.7
EMK -3 * *	ACEE and others	5.4	5.2	5.7	5.5
	VFDL or later	0.1		0.7	0.0
	AC -2 and others			6.0	5.5
EML -3 * *	ACEE and others	5.5	5.2	5.7	0.0
	BSC		0.2	6.0	5.6
	VFDL or later			5.7	5.5
	AC -2 and others			5.8	5.6
EME -4 * *	ACEE and others	6.0	5.8	5.7 5.	5.5
	VFDL or later			0.7	0.0
EMF -4 * *	AC -2 and others	6.1		5.9	5.6
EMG -4 * *	ACEE and others	6.0	5.8	5.7 5.5	5.5
	VFDL or later	0.0			0.0
EMH -4 * *	AC -2 and others	6.1		5.8	
EMX -4 * *	ACEE and others	6.0	5.7	5.5	
	VFDL or later			3.7	
	AC -2 and others	6.3	5.9	5.9	5.5
EMK -4 * *	ACEE and others	6.0	5.8	5.7	5.5
	VFDL or later	0.0	0.0	6.2	6.0
	AC -2 and others	6.0]	6.3	
EME -5 * *	ACEE and others	5.7	5.5	6.2	6.0
	VFDL or later				
	AC -2 and others	6.2]	6.3	
EMH -5 * *	ACEE and others	6.0	5.8	6.2	6.0
	VFDL or later	3.0			
EMK -5 * *	AC -2 and others	6.9]	7.0	
	ACEE and others		5.8	6.2	6.0
	VFDL or later				
	AC -2 and others	6.2]	6.3	
EM -6 * *	ACEE and others	6.0	5.8		6.0
	VFDL or later			6.2	

The "*" under the model name of the traction machine category can be any numbers. (Example)EM -1660, EM -2430, etc.

The following table shows details of the control system described above.

control system	specific control system	
	AC -1	
AC 2 and athere	AC -2	
AC -2 and others	AC-R	
	AC1_EBS	
BSC	AC1_BSC	
ВЗС	BSC -1	
	ACE1LE	
	ACE1LEA	
	ACE1LEB	
	ACE2LE	
	ACE2LEA	
	ACE2LEB	
	ACEE -1	
	ACEE -1A	
ACEE and others	ACEE -1B	
	ACEE -1C	
	ACEE -1D	
	ACEE -2	
	ACEE -2 A	
	ACEE -2 B	
	ACE4LP	
	GD-CL	
	DC-FE/FP	
VFCL	VFCL	
VFCLA	VFCLA	
	VFDL	
	VFDL-M	
	VFDLA	
	VFDLA-M	
	VFEL	
	VFEL-M	
VFDL or later	VFELR	
	VFELRM	
	VFELRN	
	VFGL	
	VFGLC	
	VFGLCRN	
	VFGLCRM	

The "*" under the model name of the traction machine category can be any number. (Example)EM -1660, EM -2430, etc.

⁽Note) Check the control system on the name plate of control panel.

⁽Note) The values shown in the table above are limited for when genuine products from our company are used and no processing is done for brake linings, brake shoes, etc.

1-2. Helical traction machine with drum type brake

This section describes about the "Standard values A" and "Standard values B" for the helical traction machine with drum type brake system. The "Standard values A" and "Standard values B" may be inspected by the method described in 2 -2.

(NOTE) There is no distinction about presence or absence of cushioning material between the brake lining and the brake shoe in the helical traction machine.

Model name of	Standard values A	Standard values B
traction machine	(mm)	(mm)
EH -42 * *	5.2	
EH -45 * *	5.2	
EH -51 * *		
EHB - ↓		
EH -62 * *		5.0
EHB - ↓	5.5	
EHC-↓		
EH -63 * *		
EHB - ↓		

The "*" under the model name of the traction machine category can be any number. (Example)EHB -6330, etc.

(Note) The values shown in the table above are limited for when genuine products from our company are used and no processing is done for brake linings, brake shoes, etc.

< Confirmation Method for Helical Traction Machine >

To confirm that the traction machine type is a helical traction machine, check whether the model name of the traction machine described on its name plate is listed in above table.

If it's listed, it means the traction machine is helical type.

Inspection of Standard values A for helical traction machine (Excluding traction machine: "EH -42 * *" and "EH -45 * *")

For "EH -42 * *" and "EH -45 * *", check with the " Standard values A " shown in the table in 1 -5 -2.

The abrasion amount of brake linings in the previous year and this year is used for the judgment of " Standard values B".

More specifically, if the remaining thickness before reaching the standard of the "Standard values B" is 1.2 times or less of the abrasion in brake lining from last inspection, the careful inspection is required.

Therefore, the equation of "Standard values A" are as follows.

Standard values A = Standard values B + 1.2 x $(\beta-\alpha)$ [mm]

(α : The thickness of the brake lining at the time of this periodic inspection. β : The value of " α " at the time of the last periodic inspection.)

% If the "value of α at the last periodic inspection" is unknown, the 'thickness of the brake lining when its's new' may be used as β when calculate.

However, the lining thickness of new products may vary slightly (β - $\alpha \leq 0$). In this case, the lining thickness can be determined to be as good as new (with little abrasion).

* "Standard values A" shown in above table may be used.

< Judgment example of critical inspection >

Assume that the inspection result of this year is 6.0 mm (= the remaining thickness before reaching the corrective action required value is 1.0 mm) for a brake lining with a "Standard values B" of 5.0 mm.

[Example 1]

If the inspection value in last year is 7.0 mm, 1.2 times of abrasion in 1 year is 1.2 mm. Therefore, it is larger than the remaining thickness of 1.0 mm before reaching the "Standard values B". In this case, it is judged as "critical inspection is required".

[Example 2]

If the inspection value in last year is 6.5 mm, 1.2 times of abrasion in 1 year is 0.6 mm. Therefore, it is smaller than the remaining thickness of 1.0 mm before reaching the "Standard values B". In this case, it is judged as "inspection not required".

(Notes)

This is limited for the case when genuine products from our company are used and no processing is done for brake linings, brake shoes, etc.

1-3. Gearless traction machine with drum type brake

This section describes about the "Standard values A" and "Standard values B" for the gearless traction machine with drum type brake system.

- (NOTE) There is no distinction about presence or absence of cushioning material between the brake lining and the brake shoe in the gearless traction machine.
- (NOTE) The concept that the remaining thickness from the head of the screw (rivet head) fixed to the brake shoe is used as the standard of the "Standard values B" does not apply to gearless traction machines.

Model name of	Standard values A	Standard values B
traction machine	(mm)	(mm)
MD 103 B	4.0	3.5
MD 105		
MD 106		
GL -21 KA		
↓ KB		
↓ KC		
↓ KD	4.5	4.0
↓ KE	4.5	4.0
↓ KEZ		
↓ KEZS		
↓ KS		
GL -25 Z		
GL -28 A]	

(Note) This is limited for the case when genuine products from our company are used and no processing is done for brake linings, brake shoes, etc.

Model name of	Standard values A	Standard values B
traction machine	(mm)	(mm)
GL -2 A		,
↓B	-	
↓ B2	-	
↓ B3	-	
↓ B4	-	
↓ C3	1	
↓KCZ	1	
↓ KSZ	-	
GL -3 B	-	
↓ B2	-	
↓ B3	-	
↓BS	-	
↓ C	1	
↓ C3	1	
↓ KSZ	1	
GL -4 M	1	
Down Arrow N		
GL -5 M	1	
GL -6.5 C	1	
↓ M		
↓ T	1	
GL -7 A		
Down Arrow AX		
↓B		
↓ C	4.5	4.0
↓M		
GL -8 A]	
↓B		
↓ C		
↓ M		
↓ M2		
Down Arrow MZ		
Down Arrow N		
↓ N2		
GL -8.5 M		
↓ N		
GL -9 B		
Down Arrow BZ		
↓ M		
Down Arrow N		
GL -10 M		
↓ M2		
↓ N		
GL -11 M		
GL -12 M		
↓ N		
GL -13 M		
GL -14 M		

Model name of	Standard values A	Standard values B
traction machine	(mm)	(mm)
GL -150 A		
↓ B		
GL -180 B		
GL -200 A		
↓ B		
↓ C		
GL -300 A		
GL -350 A		
↓ B		
↓ C		
GL -551 A		
↓ B	4.5	4.0
GL -801 A		
AL -400 A		
AL -550 A		
↓ B		
AL -551 A		
AL -602 A		
TAL -55 A		
TAL -85 A		
TAL -70 A		
TAL -120 A		
GL -33 KB		
↓ KC		
↓ KS		
GL -42 KB		
↓ KC	5.5	5.0
↓ KCZ		
↓ KS		
↓ KSZ		
GL -6.5 A	5.2	5.0
MD 101		
↓ A		
MD 103 A	6.0	5.5
↓ B		
GL -38 KM	1	
MD 104		
GL -33 KA	1	
GL -42 KA	6.5	6.0
GL -45 A	1	
GL -56 A	1	
PML -94 A	4.5	4.0
MD 104 GL -33 KA GL -42 KA GL -45 A GL -56 A	6.5	6.0

(Note) This is limited for the case when genuine products from our company are used and no processing is done for brake linings, brake shoes, etc.

1-4. Disc type brake system

For traction machines with disc brake system, check the thickness of brake lining shown below.

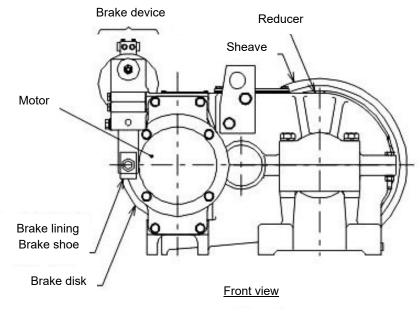
Refer to the table below for the "Standard values A" and "Standard values B"

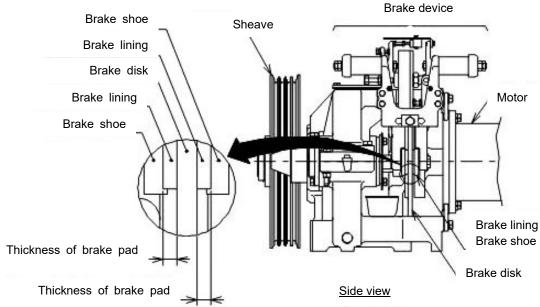
There are also two types of disk traction machines: a geared traction machine and a gearless traction machine. Please check the table of section 1-5.



Please check the model name of the traction machine described on its name plate. (NOTE) Make sure to check the model name of the traction machine (not to mistake).

< Example of a geared traction machine >





Disc type brake system (Geared traction machine)

Model name of	Standard values A	Standard values B
traction machine	(mm)	(mm)
EH -35 * *		
EH -38 * *		
EH -41 * *		
EHB - ↓		
EHC-↓	5.5	5.0
EHD-↓		
EH -54 * *		
EHB - ↓		
EHC-↓		

The "*" under the model name of the traction machine category can be any number. (Example)EHC -5420, etc.

(Note) This is limited for the case when genuine products from our company are used and no processing is done for brake linings, brake shoes, etc.

Disc type brake system (Gearless traction machine):

Model name of	Standard values A	Standard values B
traction machine	(mm)	(mm)
PMF020ML	5.0	4.5
PMF027ML	5.0	4.5
PML -25 A		
↓ B		
PML -40 A		
↓ B		
PML-F 25 A	5.0	4.5
PML-F 40 A		
PML -34 A		
PML -50 A		
PML-F 34 A		
PML-F 50 A		
PML -63 A	5.5	5.0
PML -94 B		
PML-F 81 A		
PML 120 SA	7.0	6.5
PML 120 MA	7.0	0.0
PML 120 LA		
PML -115 A		
↓ B		
PML -170 A		
↓ B		4.5
PML -210 A	5.0	4.5
PML -160 C		
PML -210 C		
PML -310A		
PML -360A		

(Note) This is limited for the case when genuine products from our company are used and no processing is done for brake linings, brake shoes, etc.

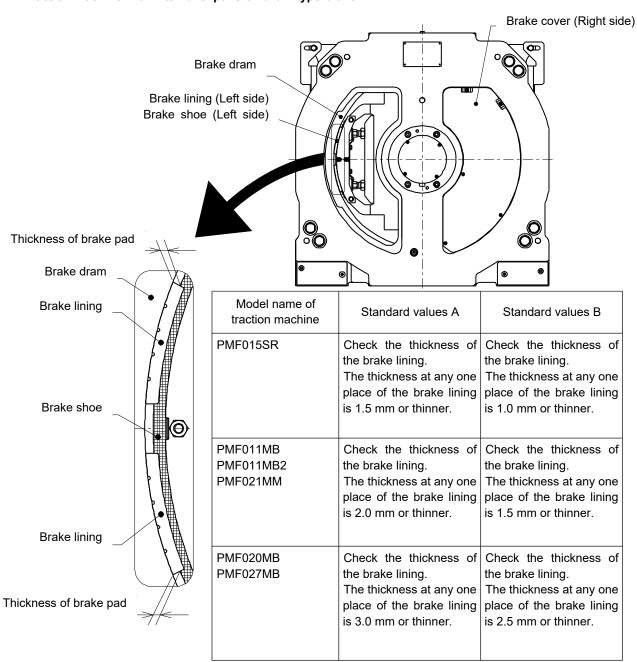
1-5. Internal expansion drum type brake system

If the brake system is an internal expansion drum type, check the thickness of the brake lining. Refer to the table below for the "Standard values A" and "Standard values B"



Please check the model name of the traction machine described on its name plate. (NOTE) Make sure to check the model name of the traction machine (not to mistake).

< Traction machine with internal expansion drum type brake >



- *Since the structure that part of the lining is embedded in the brake shoe, the lining thickness shall be controlled by the outlet from the brake shoe.
- * This is limited for the case when genuine products from our company are used and no processing is done for brake linings, brake shoes, etc.

1-6. Clutch type brake system:

When the brake system is a clutch type, the replacement standard differs depending on the model name of the traction machine. The "Standard values A" and the "Standard values B" are described per model name.

The model name of the traction machine is "EH -37 * *" and "EH -37 * * S"

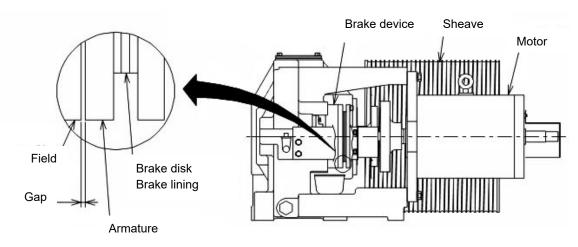


Please check the model name of the traction machine described on its name plate. (NOTE) Make sure to check the model name of the traction machine (not to mistake).



0.33 mm and 0.35 mm skimmer gauges are needed for this inspection. Prepare them in advance.

<"EH -37 * *" and "EH -37 * * S">



< Inspection standard and confirmation method for "EH -37 * *" and "EH -37 * *S" >



The following standards only apply to the traction machine with model names of "EH -37 * *" and "EH -37 * * S". (NOTE) Make sure to double-check the model name of the traction machine.

Standard values A	When the gap between the field and the armature is measured with a skimmer gauge at all stud bolts (or bolts) position, and if the gap is 0.33 mm or more at any one point: ->If the 0.33mm skimmer gauge can be inserted into one of the gaps measured at any bolt positions, the critical inspection is required.
Standard values B	When the gap between the field and the armature is measured with a skimmer gauge at all stud bolts (or bolts) position, and if the gap is 0.35 mm or more at any one point: -> If the 0.35mm skimmer gauge can be inserted into one of the gaps measured at any bolt positions, the corrective action is required.

(Note) This is limited for the case when genuine products from our company are used and no processing is done for brake linings, brake shoes, etc.

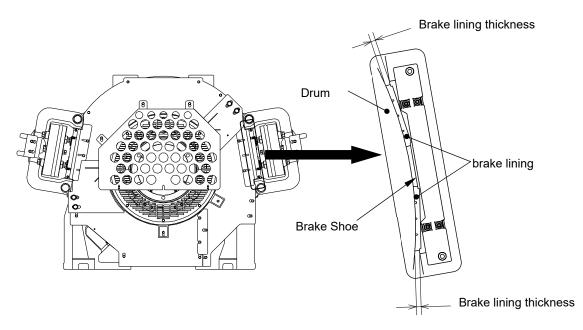
1-7. Brake system of external direct action drum type:

If the brake system is an external direct action drum type, check the thickness of the brake lining. Refer to the table below for the "Standard values A" and "Standard values B".



Please check the model name of the traction machine described on its name plate. (NOTE) Make sure to check the model name of the traction machine (not to mistake).

< Traction machine with external direct action drum type brake>



Model name of	Standard values A	Standard values B
traction machine	(mm)	(mm)
PM3P7SR	Check the thickness of the brake	Check the thickness of the brake
PM6P5SR	lining.	lining.
PM6P5SR2	The thickness at any one place of the	The thickness at any one place of the
PM011SR	brake lining is 4.5 mm or thinner.	brake lining is 4 mm thinner.
PM011SR2		
PM016SR		
PM025MR		
PM040MR		
PM015S	Check the thickness of the brake	Check the thickness of the brake
PM018S	lining.	lining.
PM021S	The thickness at any one place of the	The thickness at any one place of the
PM025S	brake lining is 6.0 mm or thinner.	brake lining is 5.5 mm thinner.

^{*}Since a part of the lining is embedded in the brake shoe, the lining thickness shall be controlled by the outlet from the brake shoe.

^{*} This is limited for the case when genuine products from our company are used and no processing is done for brake linings, brake shoes, etc.

2-1. Disc type brake system:

For traction machines with disc type brake system, check the thickness of the brake lining shown in the figure below. Refer to the table below for the "Standard values A" and the "Standard values B".

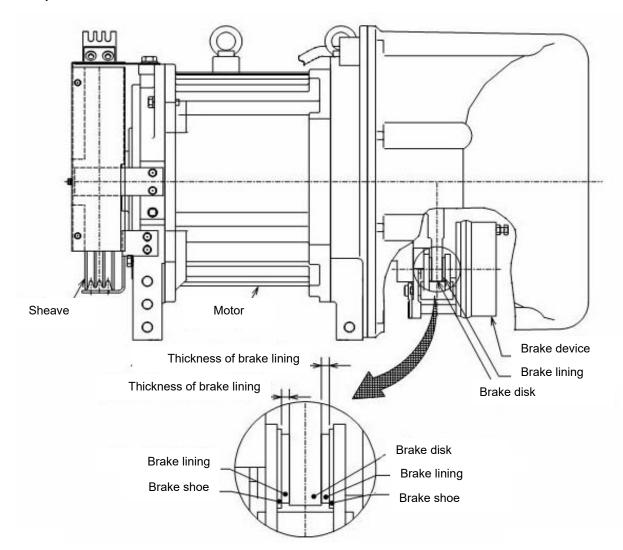
For elevators without machine rooms, the traction machine with the disk type brake system only applies to a gearless traction machine. Please check the table below.



Please check the model name of the traction machine described on its name plate.

(NOTE) Make sure to check the model name of the traction machine (not to mistake).

Example of "PML-0037" Traction Machine



Disc type brake system (Gearless traction machine):

Model name of traction machine	Standard values A (mm)	Standard values B (mm)
PML-0028A		
PML-0037A ↓ B ↓ C	3.5	3.0
PML-0065A ↓ B		
PML-0046A		
PML-0062A ↓ B	5.0	4.5
PML-0110A ↓ B		

The lining thickness should be controlled by the outlet from the brake shoe. Since a part of the lining is embedded in the brake shoe, the lining thickness shall be controlled by the outlet from the brake shoe.

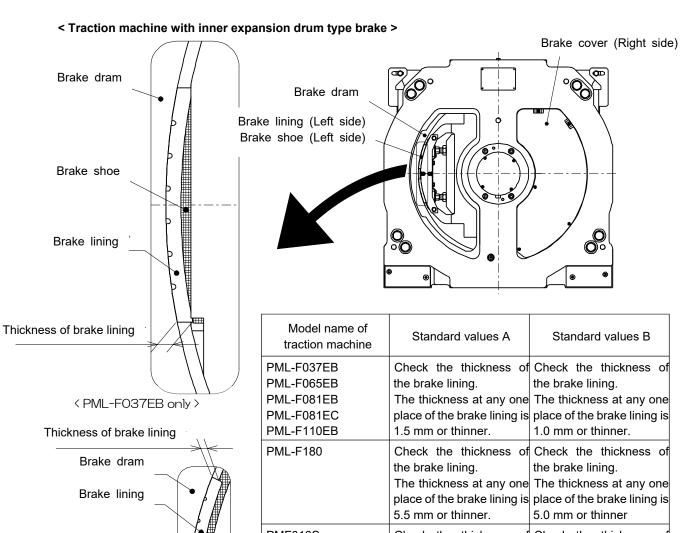
2-2. Internal expansion drum type brake system

When the brake system is an internal drum type, check the thickness of the brake lining. Refer to the table below for the "Standard values A" and the "Standard values B".



Please check the model name of the traction machine described on its name plate.

(NOTE) The standard differs depending on the model name of the traction machine, so make sure to check the model name of the traction machine (not to mistake).



Brake dram				
Brake lining				
Brake shoe				
Brake lining Thickness of brake lining				
Trickness of brake lining				
< Other than PML-F037EB >				

traction machine		
PML-F037EB PML-F065EB PML-F081EB PML-F081EC PML-F110EB	the brake lining. The thickness at any one	Check the thickness of the brake lining. The thickness at any one place of the brake lining is 1.0 mm or thinner.
PML-F180	the brake lining. The thickness at any one	Check the thickness of the brake lining. The thickness at any one place of the brake lining is 5.0 mm or thinner
PMF018S	the brake lining. The thickness at any one	Check the thickness of the brake lining. The thickness at any one place of the brake lining is 1.0 mm or thinner.
PMF3P7S-E PMF6P5S-E PMF011S-E	the brake lining. The thickness at any one	Check the thickness of the brake lining. The thickness at any one place of the brake lining is 1.0 mm or thinner.
PMF020MS PMF020MSB	the brake lining. The thickness at any one	Check the thickness of the brake lining. The thickness at any one place of the brake lining is 1.5 mm or thinner

Since the structure that part of the lining is embedded in the brake shoe, the lining thickness shall be controlled by the outlet from the brake shoe.

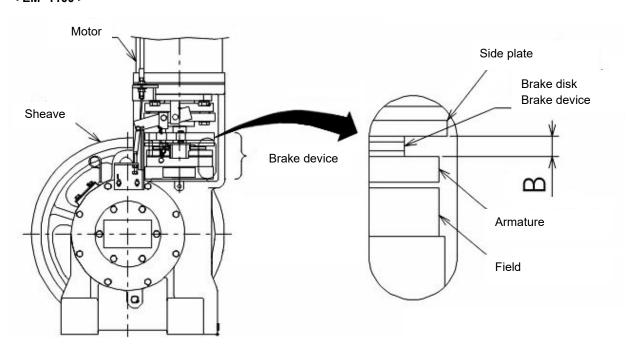
2-3. Clutch type brake system:

When the brake system is a clutch type, the replacement standard differs depending on the model name of the traction machine. The "Standard values A" and the "Standard values B" are described per model name.

The model name of the traction machine is "EM -1100"

For "EM -1100" inspection, measure the distance between the side plate and the armature (dimension B in the figure). Refer to the figure below for details.

< EM -1100 >



< Inspection Standards and Confirmation Method for "EM -1100" >



The following standards only apply to traction machine with model name "EM -1100". (NOTE) Make sure to double-check the model name of the traction machine.

Standard values A	Measure the entire circumference of the distance between the side plate and the armature (dimension B in Figure B above).
	armature (dimension bili rigure biabove).
	Then, if the distance at any one place between the side plate and the armature is 7.8
	mm or thinner.
Standard values B	Measure the entire circumference of the distance between the side plate and the
	armature (dimension B in Figure B above).
	Then, if the distance at any one place between the side plate and the armature is 7.5
	mm or thinner.

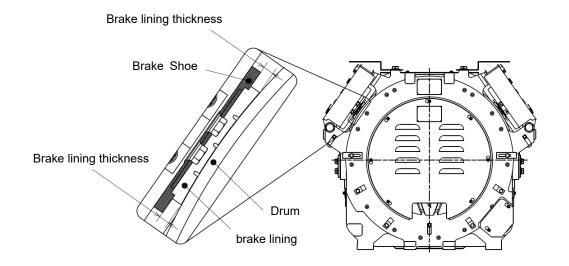
2-4. Brake system of external direct action drum type:

If the brake system is an external direct action drum type, check the thickness of the brake lining. Refer to the table below for the "Standard values A" and "Standard values B"



Please check the model name of the traction machine described on its name plate. (NOTE) Make sure to check the model name of the traction machine (not to mistake).

< Traction machine with external direct action drum type brake>



Model name of	Standard values A	Standard values B
traction machine	(mm)	(mm)
PM2P8GS	Check the thickness of the brake lining. The thickness at any one place of the brake lining is 3.5 mm or thinner.	Check the thickness of the brake lining. The thickness at any one place of the brake lining is 3.0 mm thinner.
PM3P7SS PM6P5SS PM6P5SS2 PM011SS PM011SS2	Check the thickness of the brake lining. The thickness at any one place of the brake lining is 4.5 mm or thinner.	Check the thickness of the brake lining. The thickness at any one place of the brake lining is 4.0 mm thinner.

^{*}Since a part of the lining is embedded in the brake shoe, the lining thickness shall be controlled by the outlet from the brake shoe.

^{*} This is limited for the case when genuine products from our company are used and no processing is done for brake linings, brake shoes, etc.